



English www.meditek.net

Stairlifts simply provide an easy and convenient way of accessing upper floors quickly and safely whenever required.

#### About us

#### **Contents**

5 E120 Essential D160 Deluxe 9 **DSP100** Stand and Perch 14 15 **External Dimensions and Fittings** 16 17 **Key Stairlift Information** 19 **Using Your Stairlift** 













ediTek is an award-winning global manufacturer of straight stairlifts. Vi Since 1995 *MediTek* have produced bespoke stairlifts tailored to each customer, their desires and their needs.

The reliability of our lifts as well as their classic design and simple installation is what makes *MediTek* the right choice for people across the globe.

Our aim is to provide our customers with the independence and comfort they deserve in your their own homes at an affordable price.

In 2011, The Green Organisation awarded its highest accolade, a Green Apple, to MediTek in recognition for our outstanding commitment in the field of waste management and manufacturing practice.

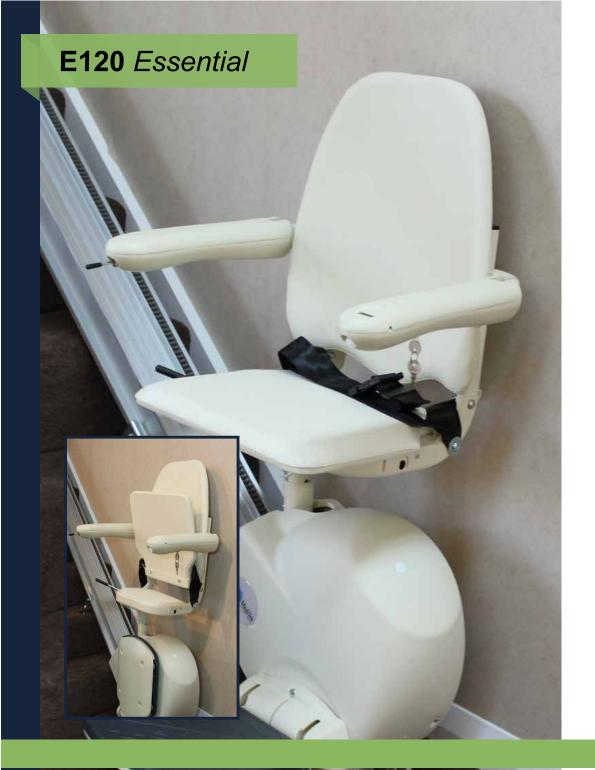
#### **MediTek Stairlifts**

ngineering excellence is at the heart of the design and manufacture of all MediTek stairlifts. We use quality components and proven technology to ensure many years of safe and reliable operation.

All MediTek stairlifts move up and down a neat aluminium rail which is fitted to your stairs rather than the wall to provide a more sturdy and comfortable ride.

Designed to fit all straight staircases, *MediTek* stairlifts fold-away neatly, blending into their surroundings and causing little obstruction to your stairs.

Safety is of high importance to us. Every lift goes through a thorough testing regime and contains several safety features.



Maximum user weight limit: 120kg (19 stone)

Minimum staircase angle: 25°

Maximum staircase angle: 50°



The *MediTek* Essential combines classic style with affordability. Simplicity at its finest, the Essential offers customers with a limited budget a safe and reliable stairlift at a price that suits them.

With its slim profile and neutral colour the Essential offers you complete peace of mind and freedom. Installation is quick and easy leaves little or no mess in your home.

The E120 Essential comes in Alura (cream) upholstery which is washable and fireproof.

#### E120 Essential

#### **Key Features**

#### 1 Joystick Control

The easy-to-use joystick offers finger light control. All you need to do is push it to the left or right to move the lift in the direction of travel you wish to go.

#### 2 Call and Send Units

In addition to the joystick, you can also move the lift using one of the two call and send units we supply with all of our lifts.

#### 3 Manual Swivel Lever

This lever enables you to rotate the chair to face the top of the stairs. This ensures a safe departure from the lift.

#### 4 ICS Diagnostic Display

This innovative display provides instant operational information on the lift functions, the current status of the lift and when a service is due. It is a great technology for both you as a user and our technicians.

#### 5 Seatbelt

The E120 range comes standard with a secure alterable lap belt. A retractable or five-point harness seatbelt is available as an optional extra.






















#### **Continuous Charging Strip**

The strip, running the length of the rail, ensures that the batteries are constantly being charged. This means that no matter where you park the chair on the stairs your lift will always be available for use - even in the event of a mains power failure.

#### **Telescopic Seat Post**

Our seat posts can be adjusted to ensure the chair is set right for your personal requirements.

#### **Safety Features**

#### **Pressure-Sensitive Surfaces**

Located on the footrest and carriage, the pressure sensitive surfaces stop the lift when they sense any obstruction in their path.

#### 6 Emergency Holding Button

For added safety an emergency holding button is supplied to stop the lift instantly when pressed.

#### **Electromagnetic Brake**

Our braking system, linked to the motor and gearbox ensures that the stairlift will remain parked when stopped.

#### **Barrier Arm**

Our lifts will not operate unless the downside arm is down and in place.

#### 7 Key Switch

A key switch is fitted to every lift. This enables you to switch the power on and off.



Maximum user weight limit: 160kg (25 stone)

Minimum staircase angle: 25°

Maximum staircase angle: 52°



The Deluxe is our supreme stairlift offering a variety of options and features to make it bespoke to your home.

This custom-built model is stylish and adaptable without compromising *MediTek*'s renowned reliability, safety and comfort.

With a maximum weight capacity of 160kg the lift has numerous customisable options allowing it to simply fit all straight staircases and making the MediTek lift just right for you and your home.

#### D160 Deluxe

#### **Key Features**

#### 1 Joystick Control

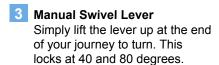
The easy-to-use joystick offers finger light control. All you need to do is push it to the left or right to move the lift in the direction of travel you wish to go.



In addition to the joystick, you can also move the lift using one of the two call and send units we supply with all of our lifts.

#### Manual/Powered Swivel

Once the lift has reached the top of the stairs you can use one of two options to turn your chair to face/be level with the landing. This allows you to disembark the chair safely and with ease:



#### Powered Swivel (optional extra)

On arrival at the top of the stairs, release the joystick then re-apply in the upwards direction of travel and your chair will automatically turn.

#### 4 ICS Diagnostic Display

This innovative display provides instant operational information on the lift functions, the current status of the lift and when a service is due. It is a great technology for both you as a user and our technicians.





# 3



#### Seatbelt

The D160 range has three seatbelt options, the lap belt (standard), the retractable (optional extra) or the five-point harness (optional extra).

#### 5 Child/Junior Seats

Child and Junior seats are also available on request.

#### **Continuous Charging Strip**

The strip, running the length of the rail, ensures that the batteries are constantly being charged. This means that no matter where you park the chair on the stairs your lift will always be available for use - even in the event of a mains power failure.

#### 6 Footrest to Seat Folding Linkage (optional extra)

This package enables your chair's footrest to fold away neatly when you lift your seat base keeping the staircase open and hazard free.

#### 7 Powered Hinge (optional extra)\*

For those of you who have stairs located next to a door or passageway we can offer you a powered-hinge. This enables the rail to automatically fold up and out of the way at the end of your journey: eliminating a tripping hazard and ensuring safety in your home. There are two hinge weights available, 120kg and 160kg.

#### **Telescopic Seat Post**

Our seat posts can be adjusted to ensure the chair is set right for your personal requirements.

#### **Seat Width Options (optional extra)**

With the D160 you can choose from three seat widths, 430mm (standard), 500mm and 550mm to make the stairlift the best fit for you.









\*If you choose the hinge option you will need to park the lift on the main rail to charge.

#### D160 Deluxe

#### **Safety Features**

#### **Pressure-Sensitive Surfaces**

Located on the footrest and carriage, the pressure sensitive surfaces stop the lift when they sense any obstruction.

#### **Emergency Holding Button**

For added safety an emergency holding button is supplied. When pressed the lift will stop instantly.

#### **Electromagnetic Brake**

Our braking system, linked to the motor and gearbox ensures that the stairlift will remain parked when stopped.

#### **Barrier Arm**

Our lifts will not operate unless the downside arm is down and in place.

#### **Key Switch**

A key switch is fitted to every lift allowing you to turn the power of the lift on or off.



#### **Design Options**

There are a range of luxurious upholstery and rail colour options for the D160 Deluxe to complement your home.



Rails



We can supply other upholstery and rail colour options on request.

#### **DSP100** Stand and Perch

This unique model allows you to safely travel up and down the stairs whilst standing. Highly customisable, the Stand and Perch is a great solution for those who have problems bending their knees.

The Stand and Perch comes complete with all the following features of the D160:

- Joystick control
- Lap belt (retractable seat belts and five-point harnesses are also available)
- Call and send units
- Continuous charging strip
- · ICS diagnostic display
- Powered hinge (160kg)
- Telescopic seat post
- Pressure-sensitive surfaces
- Emergency holding switch
- Electromagnetic brake
- Barrier arm
- Key switch
- Upholstery colour options
- Rail colour options







#### **External**

e also offer our E120 and D160 models in an external weatherproof version. This lift has the following features:

- Weatherproof joystick control
- Lap belt
- Call and send units (bluetooth remote control)
- Continuous charging strip
- Telescopic seat post
- Weatherproof cover
- Conformal coated PCB board (IP65)
- Weather-resistant coating
- Pressure-sensitive surfaces
- Emergency holding button
- Electromagnetic brake
- Barrier arm
- Key switch
- Bespoke rail sizes

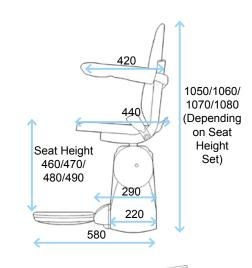


Maximum user weight limit: 100kg (15 stone) Minimum staircase angle: 25° Maximum staircase angle: 52°

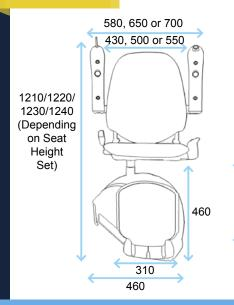
#### **Dimensions and Fitting**

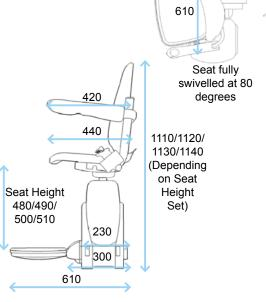
#### E120 Essential 580 Ô 430 1070/1080/ 1090/1100 (Depending on Seat Height Set) 420

480



#### D160 Deluxe

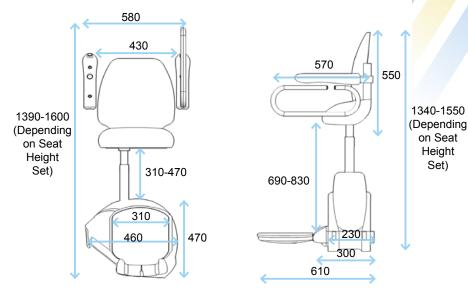




Please note: Measurements are in mm

1 inch = 25.4 mm

#### **DSP100** Stand and Perch



#### **Key Stairlift Information**

#### **Technical Information**

Drive Method	Steel rack and pinion drive system			
Motor	24v DC motor 200w			
Gearbox	Worm and wheel self-locking drive with oil lubrication			
Carriage Construction	Fabricated steel chassis plate construction			
Rail	Extruded aluminium section			
Safety Measures	Overspeed governor and spring applied brake			
Carriage Power Supply	24v DC (supplied by 2x12v 7.2 A/Hr batteries)			
Guide Rollers	12 rollers with sealed lubricated ball bearings			
Maximum Speed	0.09m/sec (16ft/min)			
Battery Charging	Continuous battery charging via copper strip on ra			
Isolation Key Switch	Fitted as standard			
Compliance	EN 81:40			

## Key✓ Standard✓ Optional extra

#### **Features of Each Lift**

	E120 Essential	D160 Deluxe	DSP100 Stand and Perch	External	
Maximum Weight	120kg	160kg	100kg	120/160kg	
ICS Display	<b>/</b>	<b>/</b>	<b>/</b>		
Control Type	Joystick	Joystick	Joystick	Weather- proof Joystick	
Continuous Charging Strip	<b>✓</b>	<b>✓</b>	1	<b>✓</b>	
Power-backup System	<b>✓</b>	<b>✓</b>	<b>✓</b>	<b>✓</b>	
Call and Send Units	<b>/</b>	<b>/</b>	<b>/</b>	1	
Minimum-Maximum	25-50	25-52	25-52	25-50/52	
Staircase Angle	Degrees	Degrees	Degrees	Degrees	
Powered Hinge		120 or 160kg	<b>√</b> 160kg		
Bespoke Rail Sizes		<b>/</b>	<b>✓</b>	<b>/</b>	
Footrest to Seat Folding Linkage		1			
Manual Swivel Lever	<b>/</b>	1			
Powered Swivel		<b>√</b>			
Upholstery Options		<b>√</b>	<b>√</b>		
Child/Junior Seat Available		<b>✓</b>			
Seatbelt	Lapbelt as standard, retractable and harness versions are available				
Telescopic Seat Post	1	1	1	1	
Rail Colour Options		<b>/</b>	<b>✓</b>		
Can you re-hand the lift?	<b>✓</b>	1	1	<b>✓</b>	

#### **Using Your Stairlift**



Bring the seat base, arms and footrest down in to position and your lift is ready to use.



Sit down on your *MediTek* stairlift and fasten your seatbelt to keep you secure in your chair.



To use, simply move your joystick in the direction you wish to travel and your stairlift will respond.



On your arrival at the top you can use your manual swivel lever or keep hold of your control (if powered-swivel) to swivel your chair on to the landing.



Once you have undone your seatbelt, you can now vacate the stairlift safely. When the lift is not in use, you can keep it rotated to form a barrier or fold it away neatly to make space for others on the stairs.

#### UK MediTek Ltd.

(Manufacturing and Distribution) 35 Northfield Way Aycliffe Business Park Newton Aycliffe County Durham DL5 6UF

Email: sales@meditek.net Tel: 0044 (0)1325 311 442

#### **USA**

MediTek Inc.

(Distribution)
Pinnacle Park
2445 Reliance Ave.
Apex
NC 27539

Email: sales@meditek.net Tel: 001-919 387 1715

Contact your nearest dealer and find out how a MediTek stairlift could improve your life.

### www.meditek.net